
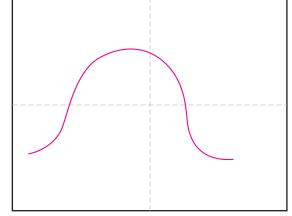
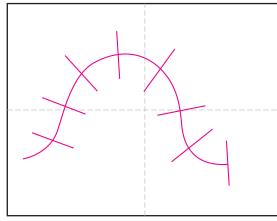
## Draw a Caterpillar



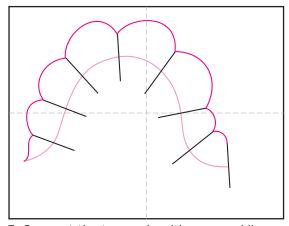
Supplies: Crayons, watercolor



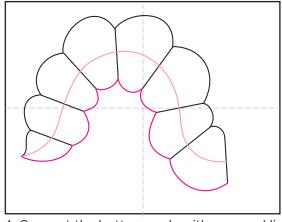
1. Draw the center spine.



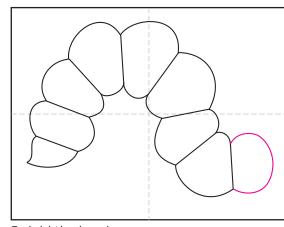
2. Draw eight lines centered on the spine.



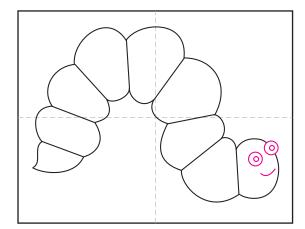
3. Connect the top ends with a curved line.



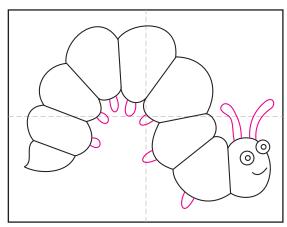
4. Connect the bottom ends with a curved line.



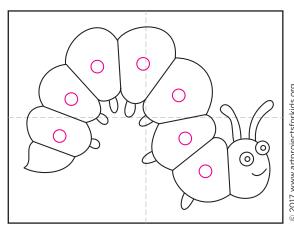
5. Add the head.



6. Draw eyes and mouth.



7. Add antennae and little feet.



8. Finish with spots in the middle of sections.