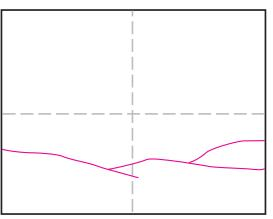
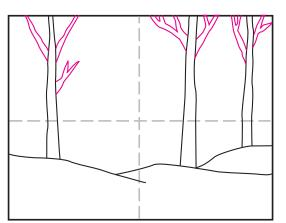
Sharpie Winter Landscape



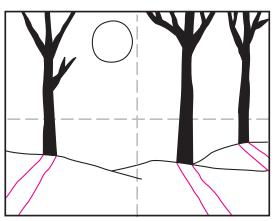
Watercolor, black Sharpie, white paint Sharpie



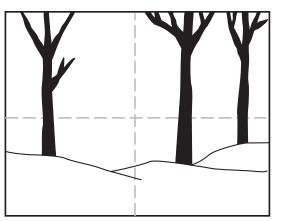
1. Make guide lines. Draw the snow banks.



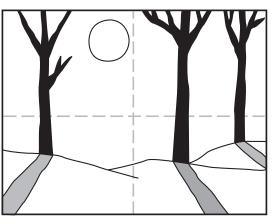
3. Add branches to trees.



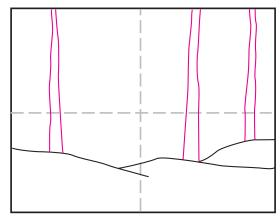
6. Draw shadows that point to the moon.



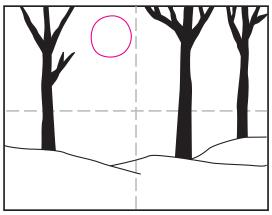
4. Fill the trees in with the black Sharpie.



7. Trace the shadow edge, fill in with gray.



2. Draw three trees that touch the top edge.



5. Draw a large moon.



8. Paint a blue sky. Let dry. Add white dots with a white paint Sharpie marker.