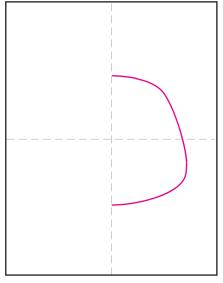
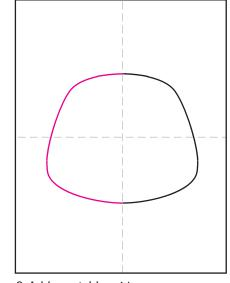

How to Draw a Dog Face



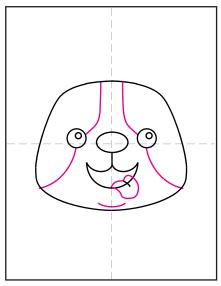
1. Draw half of the head.



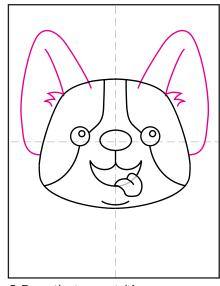
2. Add a matching side.



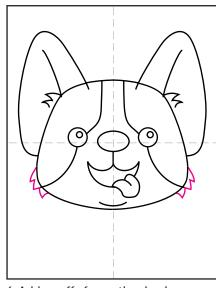
3. Draw the eyes, nose and mouth.



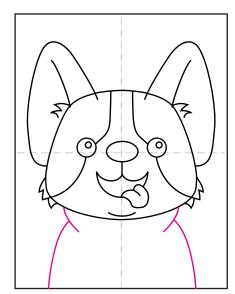
4. Add the tongue and face lines.



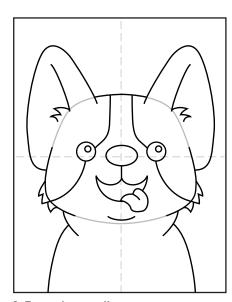
 $5.\,Draw\,the\,two\,matching\,ears.$



6. Add scruffy fur on the cheeks.



7. Draw the neck and shoulders.



8. Erase the gray lines.



9. Trace with a marker and color.

Dog Face

