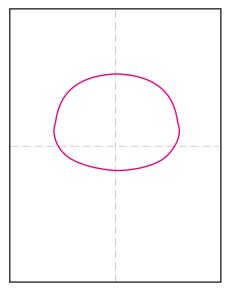
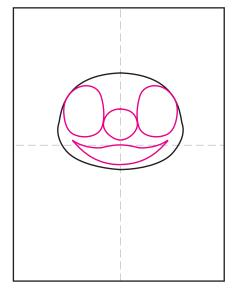
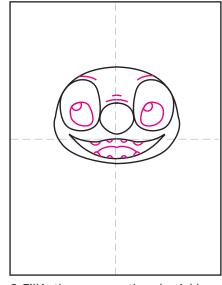
How to Draw Stitch



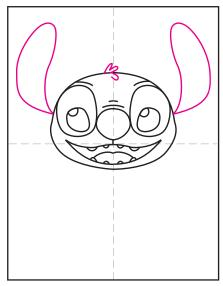
1. Draw an oval for the head.




2. Add the large touching face shapes.




3. Fill in the eyes, mouth and wrinkles.




4. Add hair squiggle and start the ears.




5. Finish the ears and start the arms.



6. Add fingers and nails on each.



7. Draw the two bottoms of the feet.



8. Add the knees and erase the gray lines.



9. Trace with a marker and color.

Stitch

