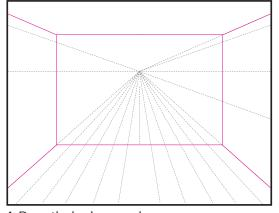
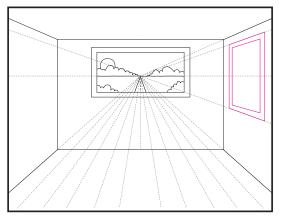
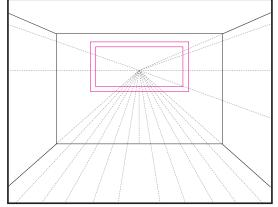
Draw a Room in One Point Perspective



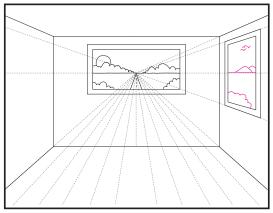
1. Draw the basic room shape.



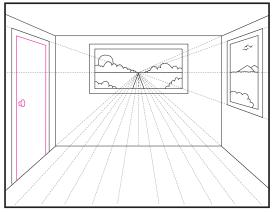
4. Add the right frame for window.



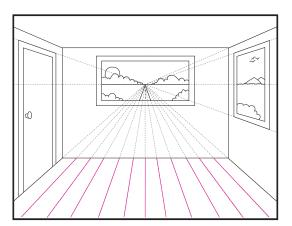
2. Add the frame for a window.



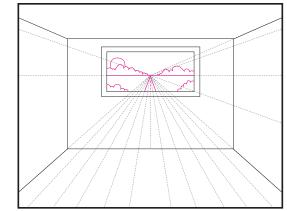
5. Draw a horizon line and more landscaping.



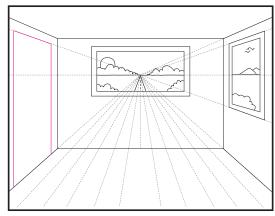
7. Finish the inside door.



8. Add floor panel lines as shown.



3. Draw a horizon line and landscaping.



6. Draw a frame for a door.



9. Trace with a marker and color.

Room in One Point Perspective

