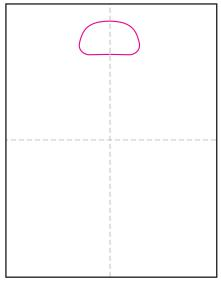
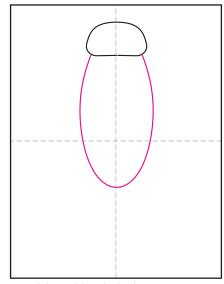
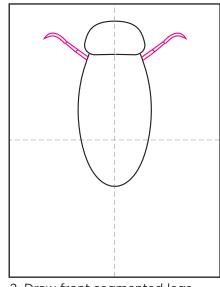
Cicada



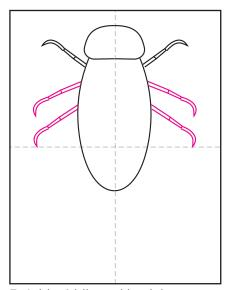
1. Start with a flat oval head.



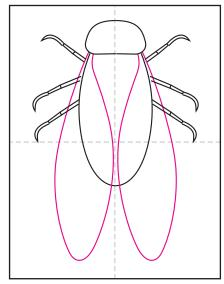
1. Add oval body below.



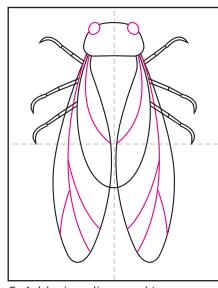
2. Draw front segmented legs.



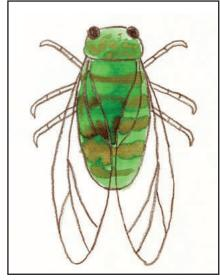
3. Add middle and back legs.



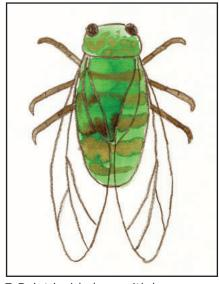
4. Draw two wings over the body.




5. Add wings lines and two eyes.



6. Trace with brown crayon. Paint green, add brown on top while wet.



7. Paint inside legs with brown.



8. Paint background with a contrasting color.

© 2017 www.artprojectsforkids.org