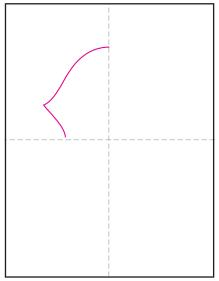
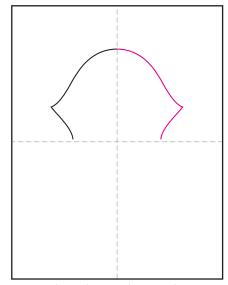
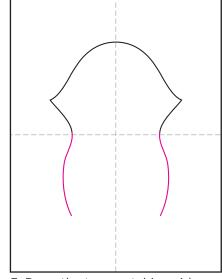
Draw a Corgi Dog



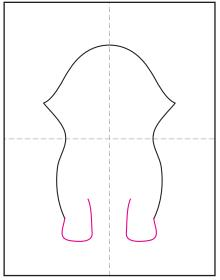
1. Make guidelines. Start the head.



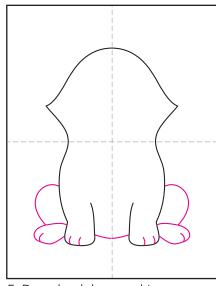
2. Finish with matching side.



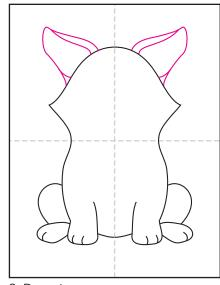
3. Draw the two matching sides.



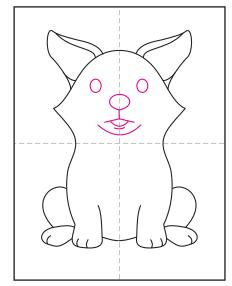
4. Add two feet below.



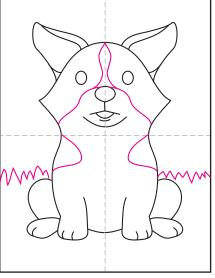
5. Draw back legs and toes.



6. Draw two ears.



7. Add the eyes, nose, mouth.



8. Add lines and grass background.



9. Trace with marker and color.