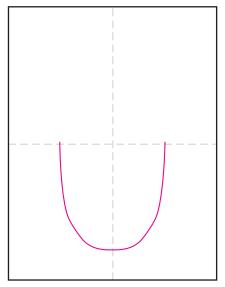
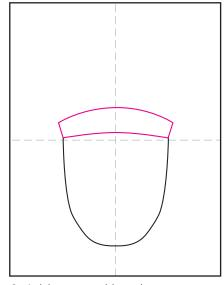
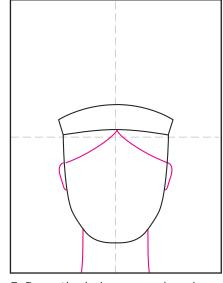
Draw the Statue of Liberty's Face



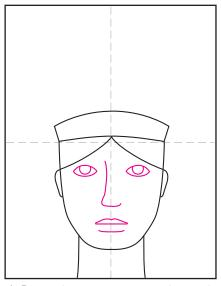
1. Draw a large U shape.



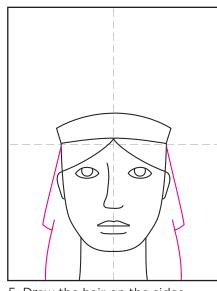
2. Add a curved band on top.




3. Draw the hair, ears and neck.



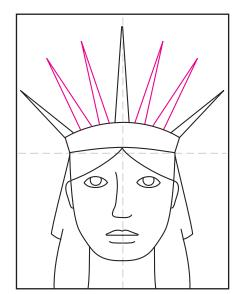
4. Draw the eyes, nose and mouth.




5. Draw the hair on the sides.



6. Draw a center and end spikes.



7. Add two more on each side.



8. Draw windows in band, clouds.



9. Trace with a marker and color.



© artprojectsforkids.org