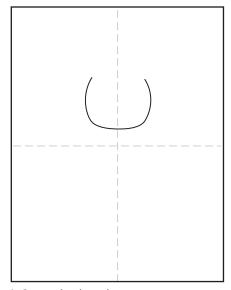
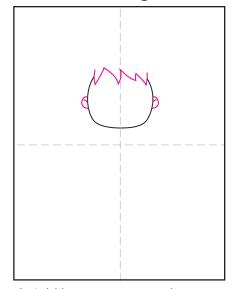
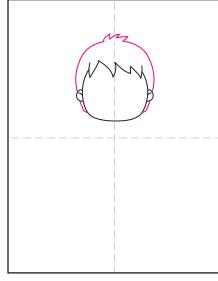
Draw Harry Potter



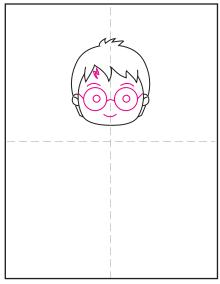
1. Start the head.




2. Add bangs on top, and ears.




3. Draw the outer hair line.



4. Add the face as shown.



5. Draw the scarf and coat.



6. Add the hand, wand, shirt, pants.



7. Draw a simple owl.




8. Add arm, bushes and moon.



9. Trace with a marker and color.

Harry Potter



© artprojectsforkid