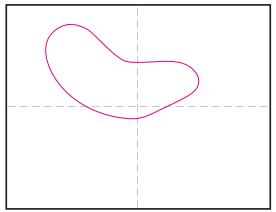
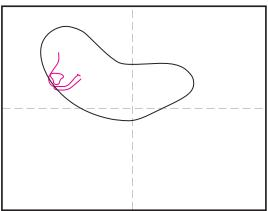
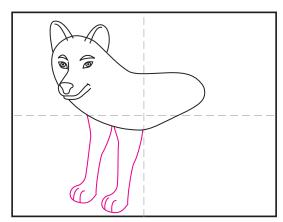
Draw a Wolf



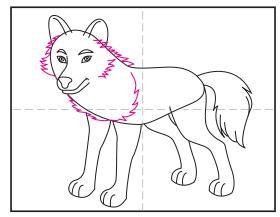
1. Start with a kind of bean shape body.



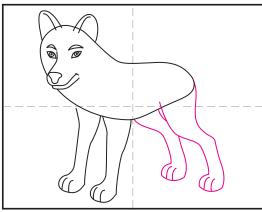
2. Add a nose and mouth.



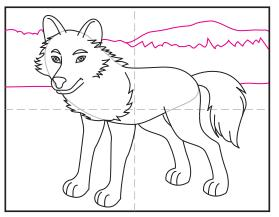
4. Add two front legs.



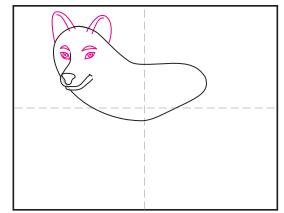
7. Draw fuzzy lines on face and chest.



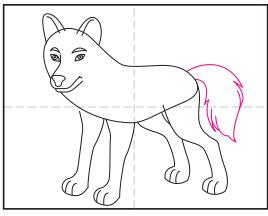
5. Draw two back legs.



8. Erase gray lines. Add background.



3. Draw eyes and ears.



6. Add a tail.



9. Trace with a marker and color.

© www.artprojectsforkids.org

