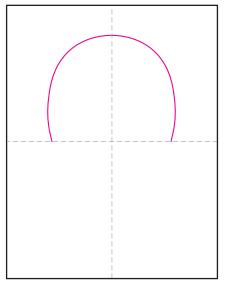
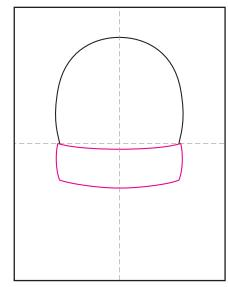
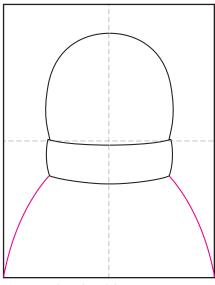
Draw a Bear with a Scarf



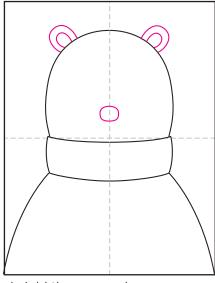
1. Draw an upside down U.



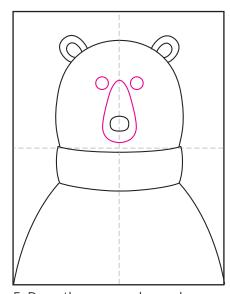
2. Add the scarf.



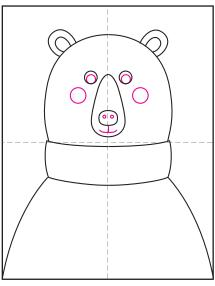
3. Draw the shoulders.



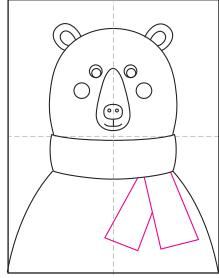
4. Add the ears and nose.




5. Draw the eyes and muzzle.



6. Finish the eyes, mouth, cheeks.



7. Add the scarf ends.



8. Decorate scarf with patterns.



9. Trace with a marker and color.

Bear with a Scarf

