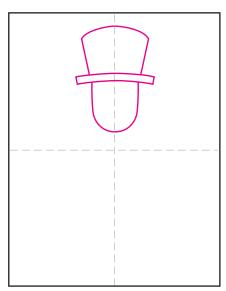
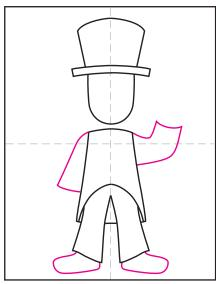

How to Draw Uncle Sam



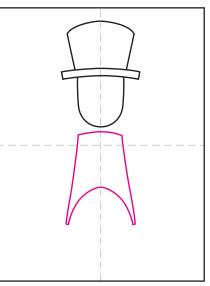
1. Start a simple head and hat.



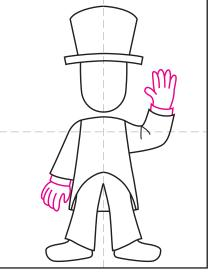
4. Add the shoes and sleeves.




7. Add the beard and hat details.



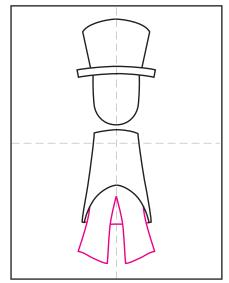
2. Add the beginning of the coat below.




5. Draw two hands as shown.



8. Finish coat, tie and stripes on pants.



3. Draw the pants below.



6. Complete the face, hair and ears.



9. Trace with a marker and color.

Uncle Sam

