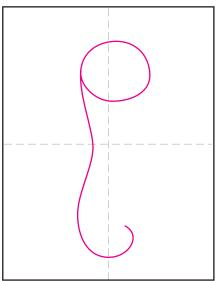
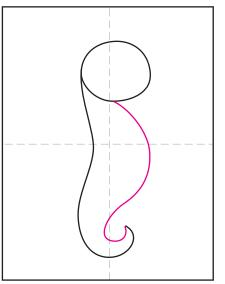
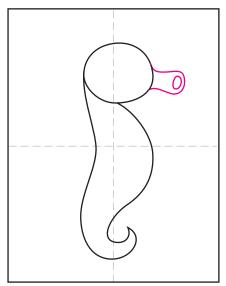
Draw an Easy Seahorse

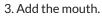


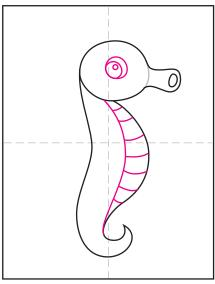
1. Draw an oval and curvy back line.



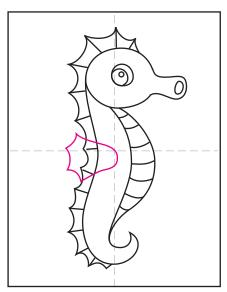
2. Add a curvy front belly line.



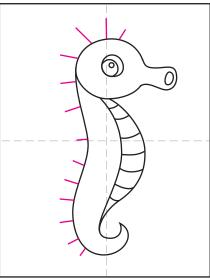




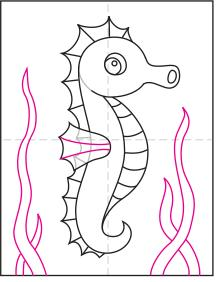
4. Erase the line, add eye and belly lines.



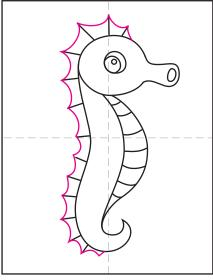
7. Draw a wing shape.



5. Draw the spikes along the back.



8. Erase inside, add lines and seaweed.



6. Connect the spikes with a curved line.



9. Trace with a marker and color.

Easy Seahorse

