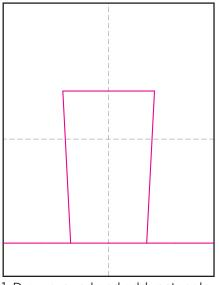
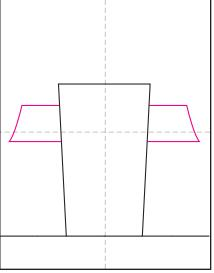
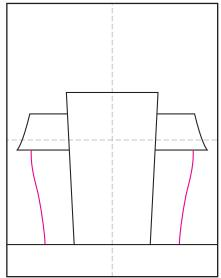
How to Draw an Easy Haunted House



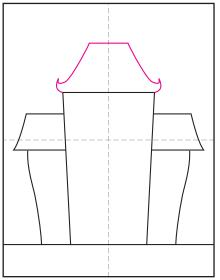




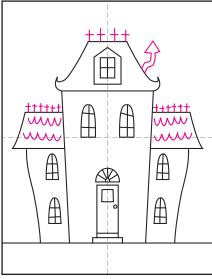
2. Add a roof on both sides.



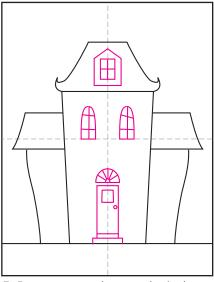
3. Add sides below each roof.




4. Add the top center roof.



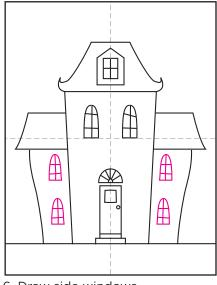
7. Add roof details and chimney.




5. Draw center door and windows.



8. Finish house edge lines, moon.



6. Draw side windows.



© artprojectsforkids.org

9. Trace with a marker and color.

Easy Haunted House

