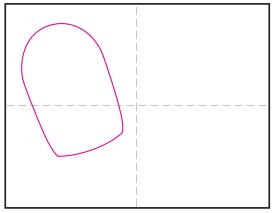
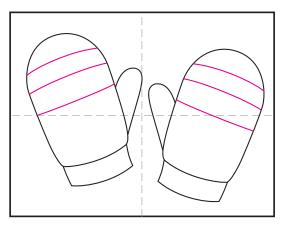
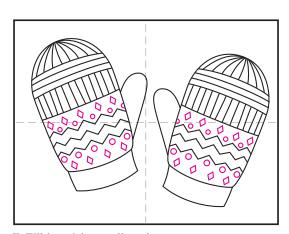
## How to Draw Mittens



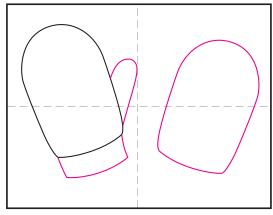
1. Start the left mitten.



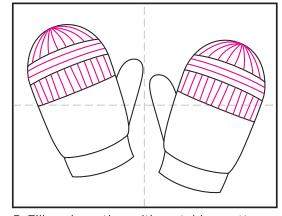
4. Draw lines across the top of the mittens.



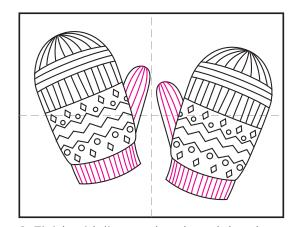
7. Fill in with smaller shapes.



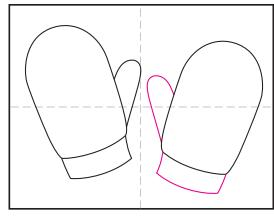
2. Add a wrist band and thumb. Start the second mitten.



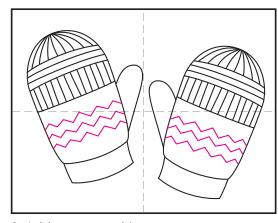
5. Fill each section with matching patterns.



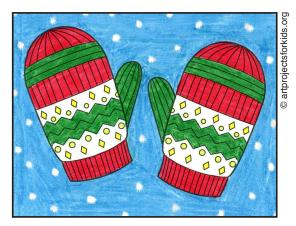
8. Finish with lines on bands and thumbs.



3. Add a wrist band and thumb.



6. Add more matching patterns.



9. Trace with a marker and color.

## Mittens

