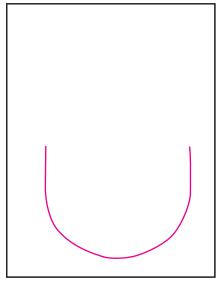
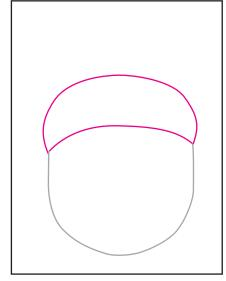
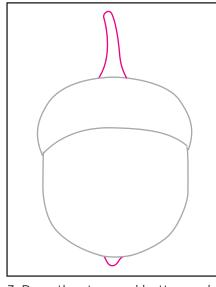
Draw an Acorn



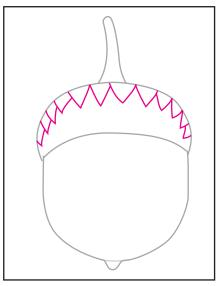
1. Draw a large U shape.



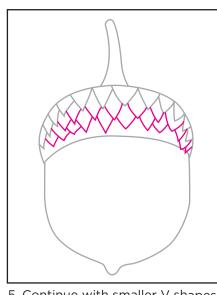
2. Add the acorn cap.



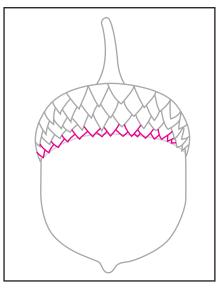
3. Draw the stem and bottom nub.



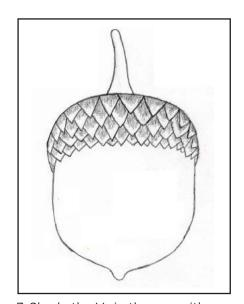
4. Draw large V shapes across top.



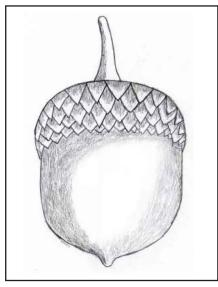
5. Continue with smaller V shapes.



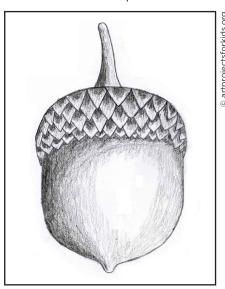
6. Finish with the smallest V shapes. Erase the curved cap line.



7. Shade the Vs in the cap with medium gray pencil color.



8. Fill in the acorn and stem with medium gray pencil color.



9. Add darker gray shading on top, and soften the edges in between.

Acorn

