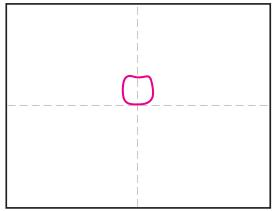
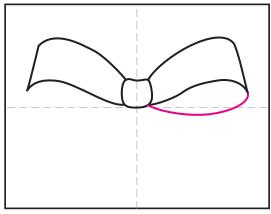
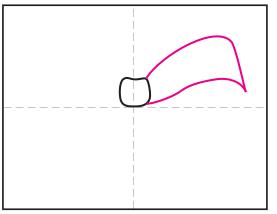
Draw a Bow



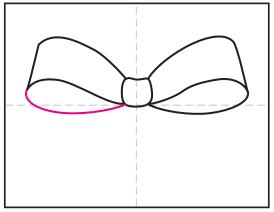
1. Draw the center of the bow.



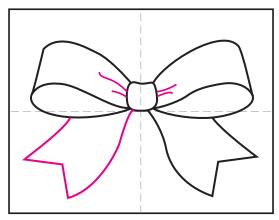
4. Draw the bottom of the loop on the right.




 $\ensuremath{\mathsf{2}}.$ Start the top of the right loop.



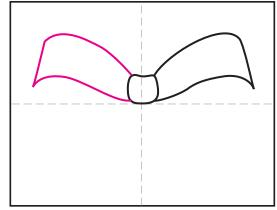
5. Draw the bottom of the loop on the left.



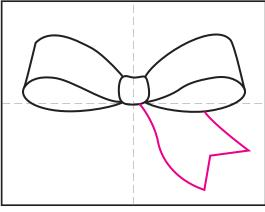
7. Add ribbon end on the left and the wrinkles.



8. Trace and color the shadows with dark crayon.



3. Match with same shape on the left.



6. Add the ribbon end on the right.



9. Finish by filling in with a lighter shade of color.

Draw a Bow

