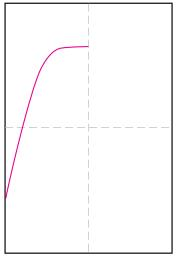
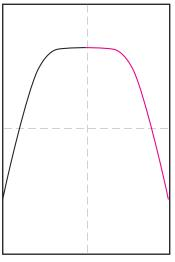
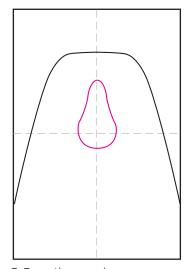
## Valentine Bear Tutorial

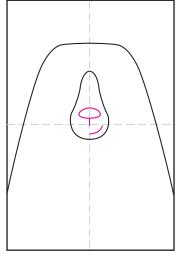


1. Fold to make guide lines. Draw 2. Draw a matching right side of 3. Draw the muzzle. left side of the body.

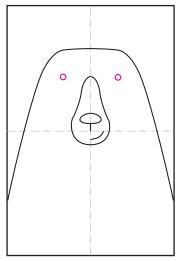


the body.

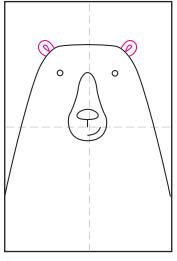




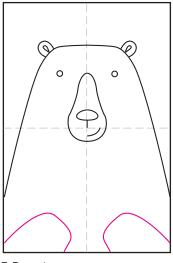
4. Draw a nose and mouth.



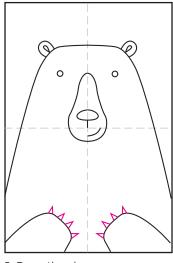
5. Draw two eyes.



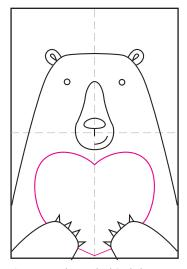
6. Draw two ears.




7. Draw two paws.




8. Draw the claws.



9. Draw a heart behind the paws. 10. Write "I LOVE YOU"





11. Add "BEARY MUCH" below.



12. Trace with a black marker and paint with watercolors.

## Draw a Valentine Bear

