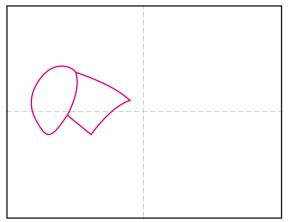
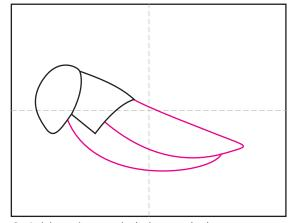
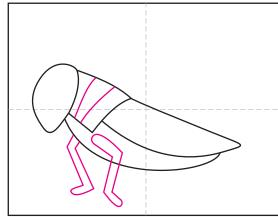
Draw a Grasshopper



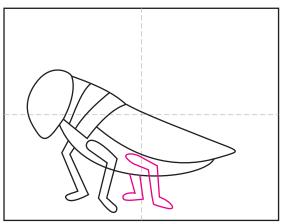
1. Draw the head and thorax.



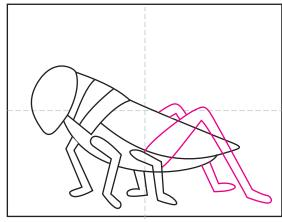
2. Add a wing and abdomen below.



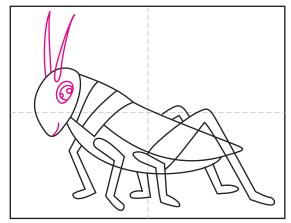
3. Add lines to thorax. Draw two front legs.



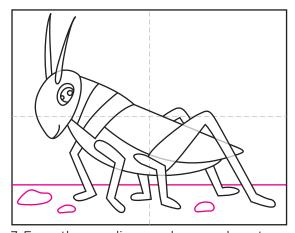
4. Add two more legs.



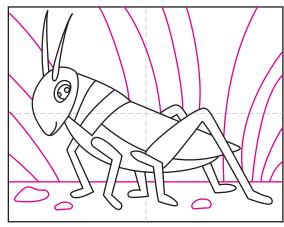
5. Draw two large back legs.



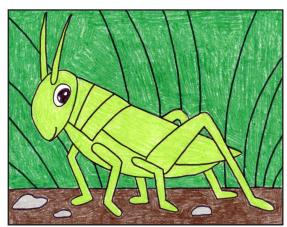
6. Add an antennae, eye and mouth.



7. Erase the gray lines, and grass edge, stones.



8. Draw grass curving out in all directions.



9. Trace with a marker and color.

/ww.artprojectsforkids.org

Grasshopper

