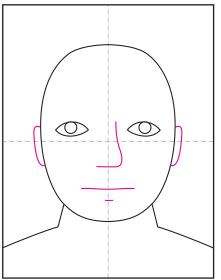
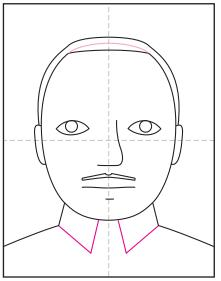
Draw Martin Luther King, Jr.



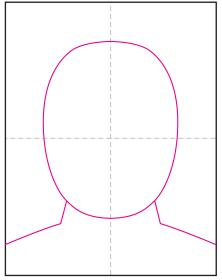
1. Scan to see a YouTube video.



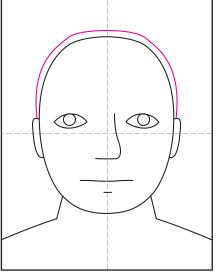
4. Draw a nose, mouth and ears.



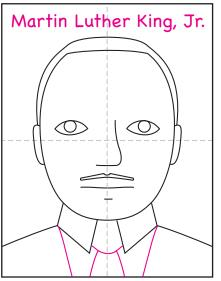
7. Erase head line. Draw the collar.



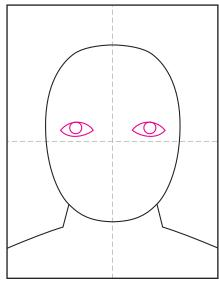
2. Draw an oval, neck and shoulders.



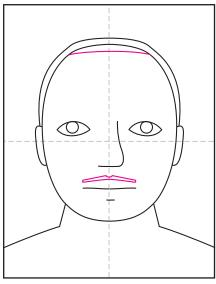
5. Add hairline from ear to ear.




8. Add tie, jacket lines and name above.



3. Add two eyes.



6. Add center hair line and moustache.



9. Trace with a marker and color. Add extra brown to make eyebrows, shadows.

Martin Luther King, Jr.

