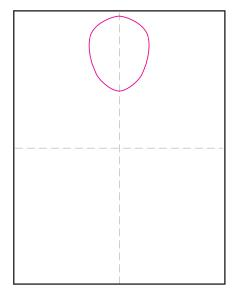
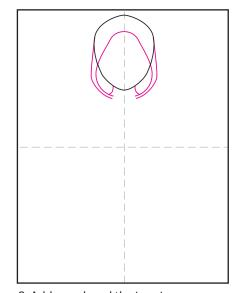
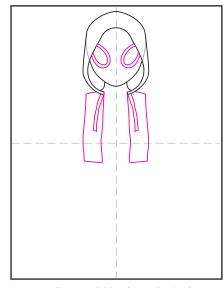
How to Draw Miles Morales



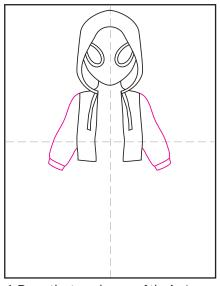
1. Draw an oval for the head.



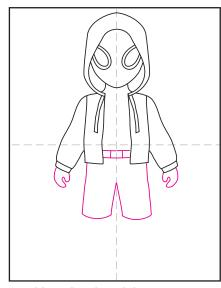
2. Add a neck and the hood.



3. Erase lines, add body of the jacket and the two outlined eye shapes.



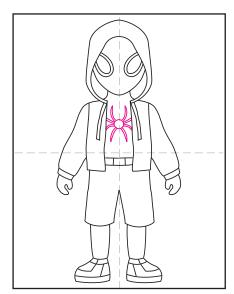
4. Draw the two sleeves of the jacket.



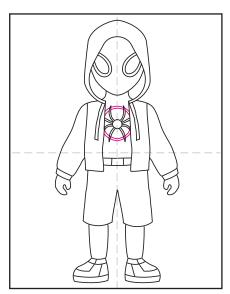
5. Add two hands and the pants.



6. Draw the legs and the tennis shoes.



7. Draw a spider on his chest.



8. Add a circle going around the spider.



9. Trace with a marker and color.

artprojectsforkids.org



