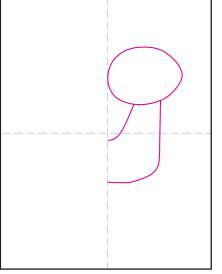
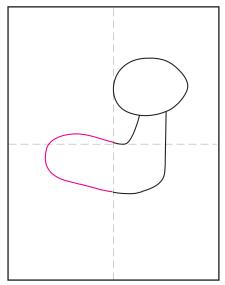
Draw Rudolph the Red-Nosed Reindeer



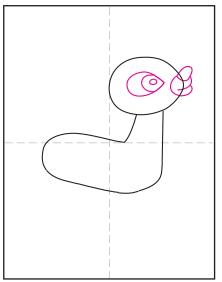
1. Scan to see a YouTube video.



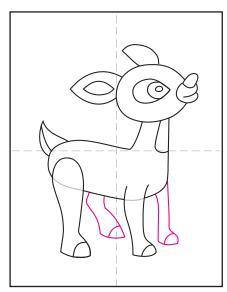
2. Draw oval head, start the body.



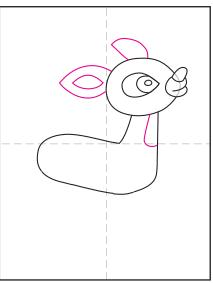
3. Continue lines to finish the body.




4. Draw the eye, mouth and nose.



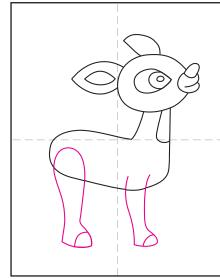
7. Draw the two furthest legs.



5. Add the two ears and chest line.



8. Add a horizon line and trees.



6. Draw the two closest legs.



9. Trace with a marker and color.

Rudolph the Red-Nosed Reindeer



