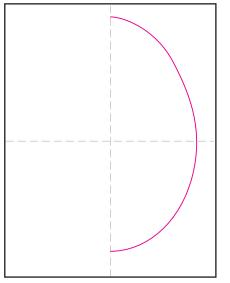
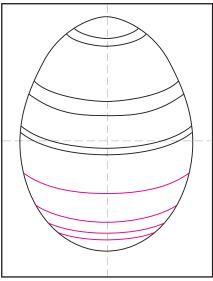

Draw an Easter Egg



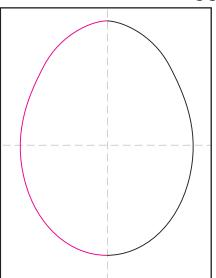
1. Draw the right side of the egg.



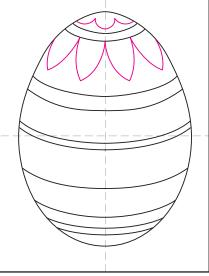
4. Add more curved lines below.



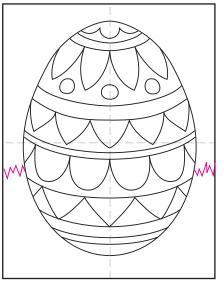
7. Add more patterns at the bottom.



2. Then draw a matching left side.

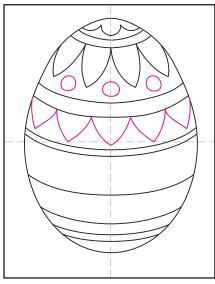


5. Start adding patterns near the top.



8. Draw a grass line in the background.

- 3. Start drawing curved lines on the top.



6. Add more, keeping them curved.



9. Trace with a marker and color.

Easter Egg



