
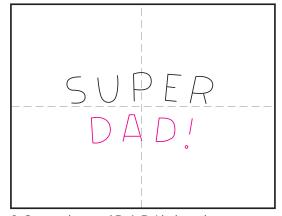
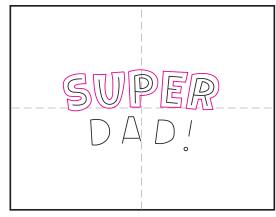
## Cute Father's Day Card Idea



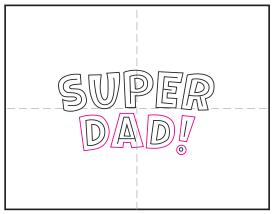
1. Lightly draw large, spread out letters S-U-P-E-R. Make them light so they can easily be erased.



2. Center the word D-A-D-! below, the same way.



3. Outline the word SUPER to make block letters.




4. Outline the word DAD!

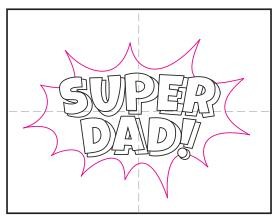




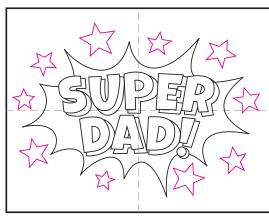
5. Erase the inside letters. Add a drop shadow to the word SUPER as shown.



6. Add a drop shadow to the word DAD! as shown.



7. Draw a burst around all the letters as shown.



8. Add stars in the spaces in between.



9. Trace with a marker and color.

© artprojectsforkids.org

## Cute Father's Day Card Idea



