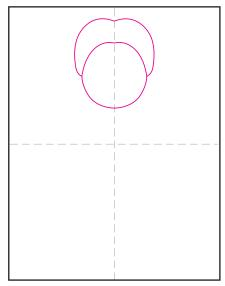
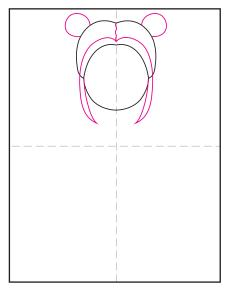
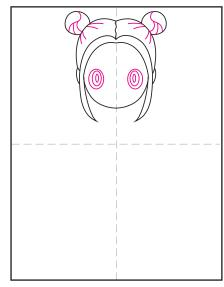
Draw an Anime Girl




1. Draw the face and hair shape on top. Notice the head is extra large.



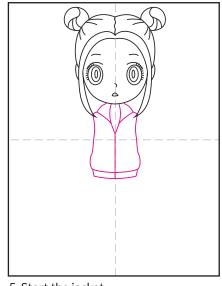
2. Add the side hair strands and the two buns on top.




3. Add details to the hair and draw the eyes with three ovals for each.




4. Add eye details, ears, nose and mouth.




5. Start the jacket.



6. Add the skeeves and shirt lines.



7. Erase the gray lines. Draw the pants.



8. Add the two tennis shoes.



9. Trace with a marker and color.

© artprojectsforkids.or

Anime Girl

