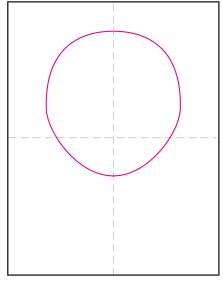
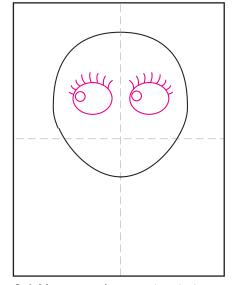

Sally from Nightmare before Christmas Tutorial



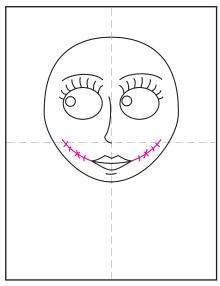
1. Draw a circle for the head.



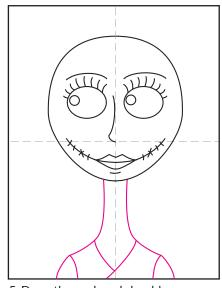
2. Add two round eyes and eyelashes.




3. Draw a mouth and nose.



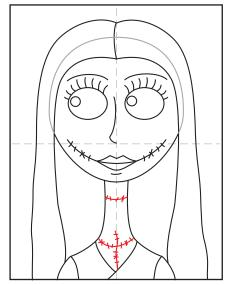
4. Add stitch lines next to the mouth.




5. Draw the neck and shoulders.



6. Add the hair on top of the head.



7. Erase the head line and add neck lines.



8. Trace the lines with a marker.



9. Fill areas with black and white pencil.

Sally from Nightmare before Christmas

