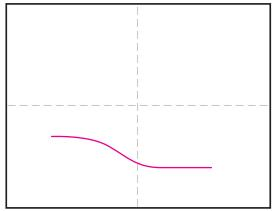
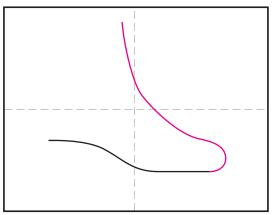
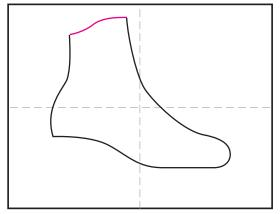
Draw Ice Skates



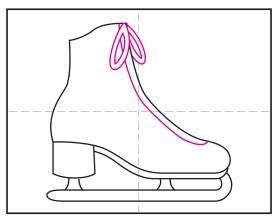
1. Start with the bottom edge of the shoe.



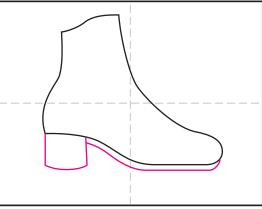
2. Continue with the toe and front of the shoe.



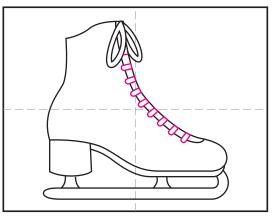
4. Connect together with a curve at the ankle.



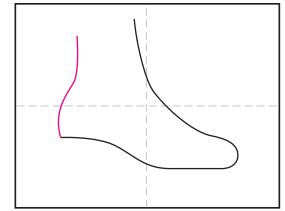
7. Add a front opening edge and loops of string.



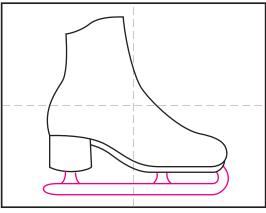
5. Add a heel and sole line.



8. Finish the front with lace lines.



3. Add the line in the back.



6. Draw the skate shape below.



9. Trace with a marker and color.



