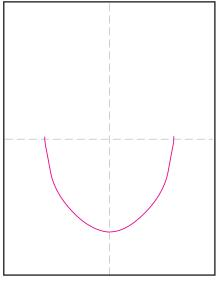
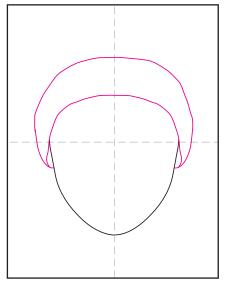
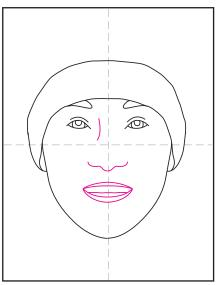
## How to Draw Mother Teresa



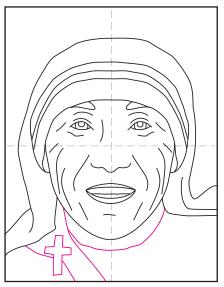
1. Draw the bottom of her face.



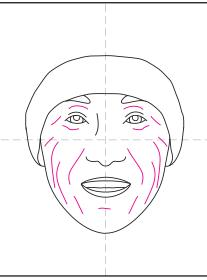
2. Start the headscarf above it.




4. Add the nose and mouth.



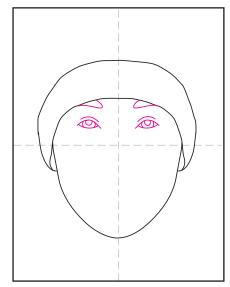
7. Finish with a cross and neck lines.



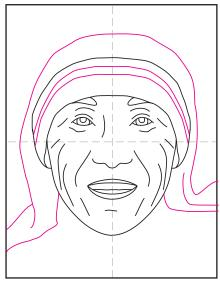
5. Draw wrinkle lines as shown.




8. Add block letters T-E-R-E-S-A on top.



3. Draw her eyes and partial eyebrows.



6. Add the rest of the headscarf.



9. Trace with a marker and color.

## Mother Teresa

